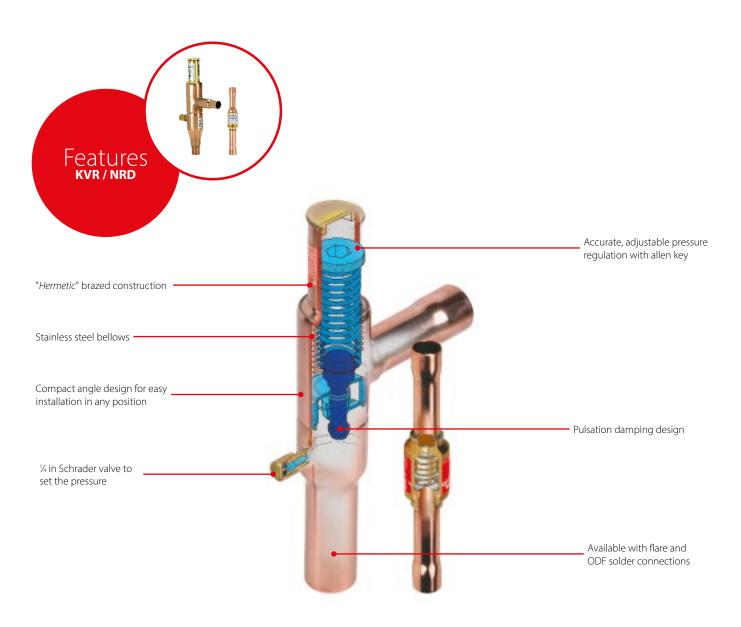
# KVR / NRD, Condensing pressure regulator / Differential pressure valve

Regulating system KVR and NRD is used to maintain a constant and sufficiently high condenser and receiver pressure in refrigeration and air conditioning plant with air-cooled condensers.

KVR can also be used together with receiver pressure regulator, type



#### **Facts**

- Accurate, adjustable pressure regulation
- Wide capacity and operating range
- Pulsation damping design
- Stainless steel bellows
- Compact angle design for easy installation in any position
- "Hermetic" brazed construction
- 1/4 in. Schrader valve for pressure gauge connection
- Available with flare and ODF solder connections
- KVR 12 KVR 22 and NRD: May be used in the following EX range: Category 3 (Zone

## Technical data and ordering

## KVR / NRD - Condensing pressure regulator / Differential pressure valve

#### Technical data

ofrigerants	R22, R32**, R1270*, R134a, R290*, R404A, R407A, R407C, R407F, R407H, R410A**, R448A, R449A, R449B, R450A, R452A, R452B**, R454A*, R454B**, R454C*, R455A*, R507, R513A, R515B, R516A, R600*, R600a*, R1233zd(E)**, R1234ze(E)*, R1234yf**  *KVR 12 - KVR 22 and NRD only  **NRD only
ljustment range	5 – 17.5 bar
njustilient range	Factory setting = 10 bar
aximum working pressure	KVR: PS/MWP = 28 bar
axillulli working pressure	NRD: PS/MWP = 49 bar
	KVR: Pe = 31 bar
aximum test pressure	NRD: Pe = 81 bar
	KVR: -45 − 130 °C,
edium temperature range	NRD: -50 − 155 °C
band	KVR 12 – 22 = 6.2 bar
band	KVR 28 – 35 = 5 bar
inimum opening pressure differential for NRD	Start opening: $\Delta p = 1.4$ bar

KVR 12 - KVR 22 is evaluated for R290, R454A, R454C, R455A, R600, R600a, R1234ze(E), R1270 by ignition source assessment in accordance with standard EN13463-1. NRD is evaluated for R32, R1270, R290, R452B, R454A, R454B, R454C R455A, R600, R600a, R1233zd(E), R1234ze(E), R1234yf by ignition source assessment in accordance with standard EN13463-1.

For complete list of approved refrigerants, visit http://store.danfoss.com/ and search for individual code numbers, where refrigerants are listed as part of technical data.

### Ordering

#### KVR 12, KVR 15, KVR 22, KVR 28, KVR 35, NRD

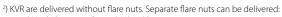
Туре	Rated liquid capacity ') (Evaporator capacity) [kW]			Rated hot gas ¹) (Evaporator capacity) [kW]			Flare connect. <sup>2</sup> )		Code no.	Solder Connect.		Code no.		
	R22	R134a	R404A/ R507	R407C	R22	R134a	R404A/ R507	R407C		[mm]		[in]	[mm]	
KVR 12	50.4	47.3	36.6	54.4	13.2	11.6	12.0	14.3	1/2	12	034L0091	1/2	-	034L0093
	50.4	47.3	36.6	54.4	13.2	11.6	12.0	14.3	-	-	-	-	12	034L0096
KVR 15	50.4	47.3	36.6	54.4	13.2	11.6	12.0	14.3	5/8	16	034L0092	5/8	16	034L0097
KVR 22	50.4	47.3	36.6	54.4	13.2	11.6	12.0	14.3	-	-	-	7/8	22	034L0094
KVR 28	129	121	93.7	139.3	34.9	30.6	34.9	37.7	-	-	-	1 1/8	-	034L0095
	129	121	93.7	139.3	34.9	30.6	34.9	37.7	-	-	-	-	28	034L0099
KVR 35	129	121	93.7	139.3	34.9	30.6	34.9	37.7	-	-	-	1 3/8	35	034L0100
NRD	-	-	-	-	-	-	-	-	-	-	-	1/2	-	020B1132
	-	-	-	-	-	-	-	-	-	-	-	-	12	020B1136

The connection dimensions chosen must not be too small, since gas velocities in excess of 40 m/s at the inlet of the regulator can give flow noise.

1) Rated capacity is based on:

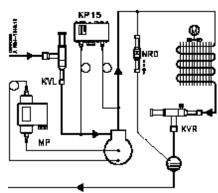
- evaporating temperature  $t_e$  = -10 °C
- condensing temperature t<sub>c</sub> = 30 °C
- pressure drop across the valve  $\Delta_D = 0.2$  bar for liquid capacity  $\Delta_D = 0.4$  bar for hot gas capacity

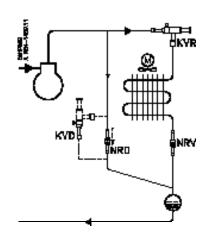
To select the product for other conditions or refrigerants, use Danfoss Coolselector®2.

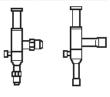


- ½ in / 12 mm, code no. 011L1103
  % in / 16 mm, code no. 011L1167

## Application example-Liquid capacity application









02

03

05

06

07

08

10

09

16

**17** 

18

20